INSTRUCTIONS REPAIR PARTS LIST AND WARRANTY INFORMATION



READ ALL DIRECTIONS CAREFULLY BEFORE BEGINNING INSTALLATION

- 1. INSTALLATION MUST BE MADE AND MAINTAINED IN STRICT ACCORDANCE WITH NATIONAL/LOCAL PLUMBING AND NATIONAL/LOCAL ELECTRICAL CODES (CSA IN CANADA). INSTALLATION MUST BE MADE BY A QUALIFIED ELECTRICIAN. THE APPLICABLE PROVISIONS OF THE ABOVE MENTIONED CODES TAKE PRECEDENT. IMPROPER ELECTRICAL INSTALLATION AND MAINTENANCE MAY RESULT IN SERIOUS INJURY OR DEATH FOR PERSONNEL OR ANIMALS.
- 2. EACH ELECTRICAL UNIT MUST BE WIRED THROUGH A FUSED SWITCH BOX AND FUSED ACCORDING TO AMPS REQUIRED FOR EACH SPECIFIED ELECTRICAL UNIT. CANADIAN ELECTRICAL CODE--PART 1 REQUIRES ANIMAL WATERERS INSTALLED IN FEEDLOTS IN OPEN FEEDING AREAS TO BE GROUNDED BY A SEPARATE STRANDED COPPER GROUNDING CONDUCTOR OF AT LEAST NO. 6 AWG TERMINATING AT A POINT WHERE THE BRANCH CIRCUIT RECEIVES ITS SUPPLY.

| Ref | . No. | Item Number | Description | Qty |
|--------|-------|-------------|---|-----|
| Α | | WPO7010A | Valve Cover Assembly | 1 |
| | 1 | OF514 | Screw, 1/4" x 1/2" Slotted Hex Washer Head, SS | 2 |
| | 2 | WPO7013 | Bracket, Valve Cover, SS | 1 |
| | 3 | OF571 | Spring, No. 14576 .48" OD x 1.75", SS | 1 |
| | 4 | OF570 | Washer, No. 14575 .344 ID x .750 OD, SS | 1 |
| | 5 | OF573 | Cover Pin, No. 14753, 4 1/2" L, SS | 1 |
| | 6 | OF572 | Cotter Pin, No. 14575 .94 ID x .75", SS | 1 |
| | 7 | WPO7010 | Valve Cover | 1 |
| B C | | WPO5011A | Drinker Base | 1 |
| С | | WPO7012A | Access Door Assembly | 2 |
| | 8 | OF541 | Roll Pin, 1/8" x 1", SS | 1 |
| | 9 | WPO7012 | Access Door | 1 |
| | 10 | VK17 | Spring, SS | 1 |
| | 11 | OF543 | Fillister Head Bolt .25" x 2.238" Usuable, SS | 1 |
| D | | WPO5014 | Supply Line Assembly | 1 |
| | 12 | OP223 | 3/4" NPT Hex Plug | 1 |
| | 13 | OP114 | Tee, 3/4" FIPT Schedule 80, PVC | 1 |
| | 14 | OP295 | Reducer Bushing, 3/4" x 1/2" | 1 |
| | 15 | VQ150 | Valve Assembly, 1/4" Orifice | 1 |
| | 15.1 | OF97 | Cotter Pin, 3/32", SS | 1 |
| | 15.2 | VQ28 | Float Arm, Brass | 1 |
| | 15.3 | VQ31 | Float and Float Nut | 1 |
| | 16 | OP337 | Close Nipple, 3/4" NPT, 2", PVC | 2 |
| | 17 | B83 | Conduit Lock Nut, 3/4" x 1 5/16" x 1/8" | 2 |
| | 18 | WPO2514 | Valve Attachment Plate, SS | 1 |
| | 1 | OF514 | Screw, 1/4" x 1/2" Slotted Hex Washer Head, SS | 3 |
| | 19 | OP80 | Elbow, 3/4" x 3/4", PVC | 1 |
| | 20 | OP215 | Hose Barb, 3/4" NPT x 3/4", PVC | 2 |
| | 21 | OP214 | Clamp, Worm Gear, 1/2"-1", SS | 2 |
| | 22 | 49-1465-27 | Supply Hose, 3/4" x 27" | 1 |
| | 23 | OP211 | Shutoff Valve, 3/4" NPT, 1/4" Turn, PVC | 1 |
| | 24 | OP210 | 1 1/2" NPT Pipe Plug | 1 |
| | 25 | OP299 | Plug, Mechanical, 882-3, 3" | 1 |
| | | 383344 | Stud Anchor, 3/8" x 3 3/4", SS, Pack of 4 (Not Shown) | 1 |
| | | ISHWPO50 | Instruction Manual (Not Shown) | 1 |
| | | | | |





ISHWPO50 REV. 3.1 PRINTED IN U.S.A.

PO BOX 2000 • HOUGHTON, IOWA 52631 • USA PH: 319-469-4141 FAX: 319-469-4402 WEB: www.hawkeyesteel.com E-MAIL: sales@hawkeyesteel.com

Exhibit A: WPO7010A

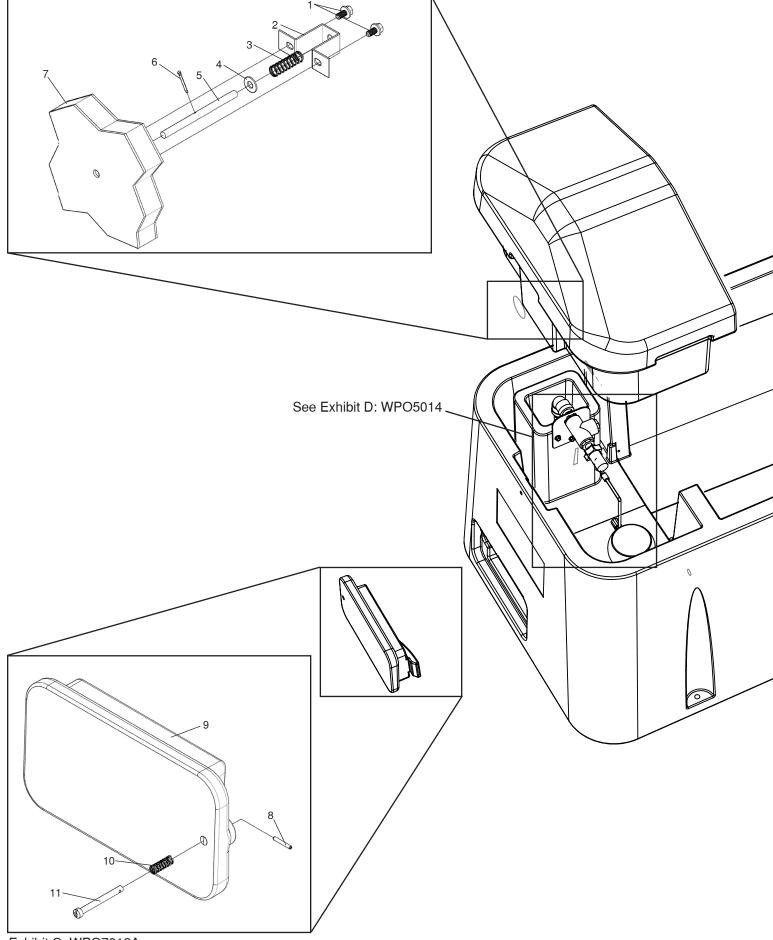
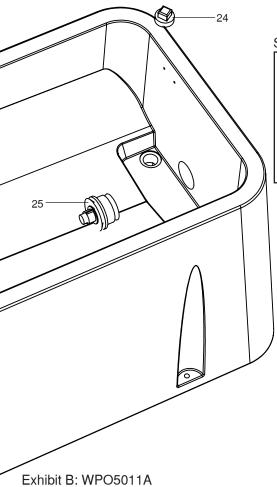


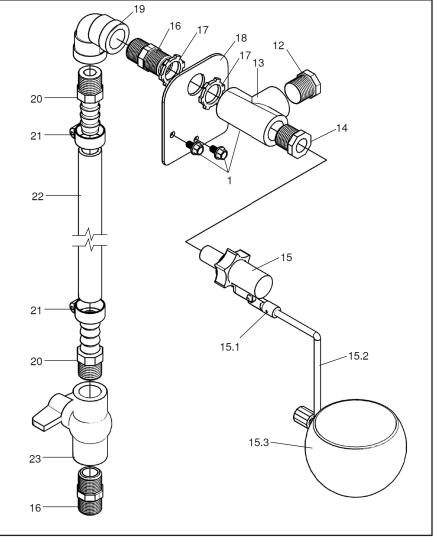
Exhibit C: WPO7012A



See Exhibit C: WPO7012A



Exhibit D: WPO5014



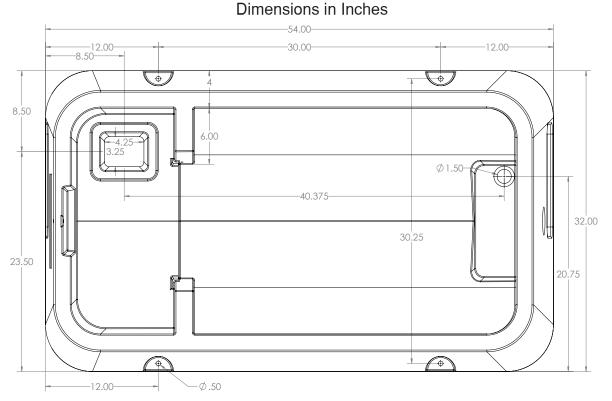
IMPORTANT: Our Model WPO50 Trough Drinker must have a neck rail installed over it. No neck rail in place will void the warranty.

To install the valve cover, depress Ref. No. 5 stainless steel cover pin. Place cover into position. Let pin snap back out into the hole in the end of the trough. To remove valve cover, depress the cover pin though the hole in the end of the trough. Lift one side so that the pin snaps back outside of and above the trough. Use the handholds to help lift the cover.

To open access doors on the trough, use a straight blade screwdriver. Turn Ref. No. 11 fillister head bolt one quarter turn and the bolt should pop out.

Use the mechanical plug (Ref. Nos. 25) inside the trough.

The water level can be adjusted by moving Ref. No. 15.4 float up or down on Ref. No. 15.2 brass float arm.



WPO50 DRINKER FOOTPRINT

LIMITED WARRANTY

Our Utility Deicer (heater) and our Valve (including float arm, float and adjust screw) carry an 18 month limited warranty. All other components of Hawkeye Steel Products, Inc. Performance One E-Drinks are covered by a five year limited warranty. After the five year warranty period, all components, except valve and heater parts, are covered by an additional 6 year pro-rated warranty. Both warranty periods are from the date of purchase. Each drinker must be registered with Hawkeye Steel Products, Inc. on the card which accompanies each drinker. Warranted components should be returned to your dealer for shipment to our factory -- Highway 16 West, P.O. Box 2000, Houghton, IA 52631 USA, Fax 319-469-4402; 800-553-1791. Warranty is limited to the repair or replacement of components. The warranty does not cover removal or reinstallation; cost to transport and retrieve components for repair; damage or loss occurring during transport; damage due to foundation design; damage caused by natural or environmental conditions (acts of God); costs associated with loss of time and/or inconvenience or any other consequential damages; injury; lack of animal performance; loss of profit, life or property; malfunction resulting from misuse, improper installation, no installation of a neck rail, lack of maintenance (such as not periodically removing deposits on the deicer if used), other negligence or unathorized alteration. All provisions stated on the back of Hawkeye Steel Products, Inc.'s invoice apply and Hawkeye Steel Products, Inc. assumes no consequential damages.